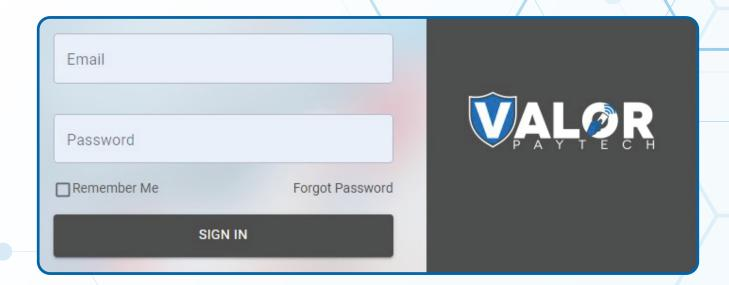
Enable Tip Feature



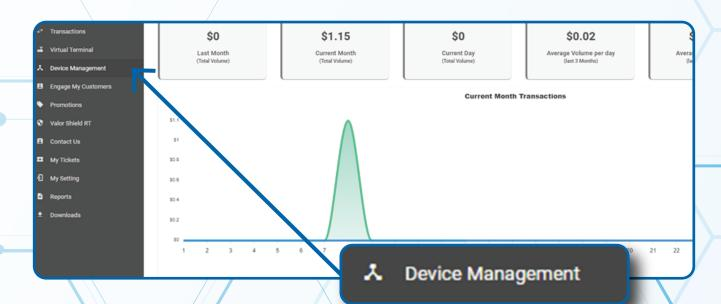
Step 1

Go to www.online.valorpaytech.com and enter your login credentials.



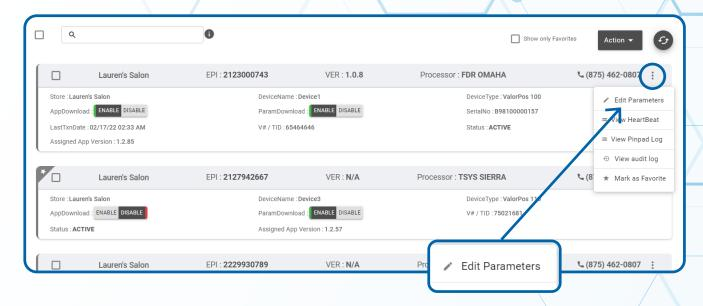
Step 2

Navigate to **Device Management.**



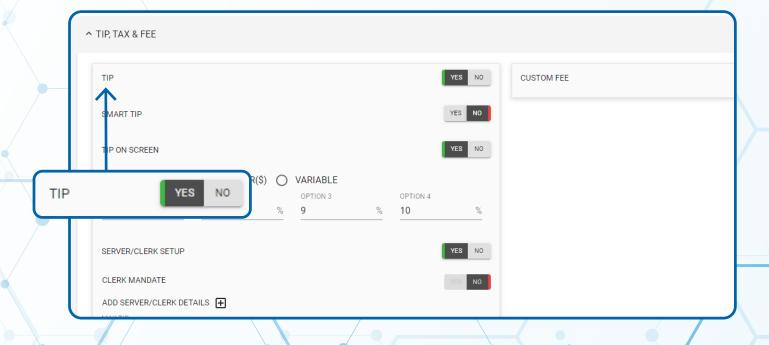
Step 3

Select the **Vertical Ellipsis** on the device associated with the **Merchant** you would like to edit. Select **Edit Parameters.**



Step 4

Navigate to Tip, Tax & Fee section. Toggle Enable Tip to YES.
Scroll down and select Save.





Step 5

A **ParamDownload** will now be available for the device. Please perform a **Package Download** on the **Terminal** to **Enable Tip** by selecting ***** Button, then **6. Download Package**, then **OK.**

