# **Include Tax in Custom Fee**



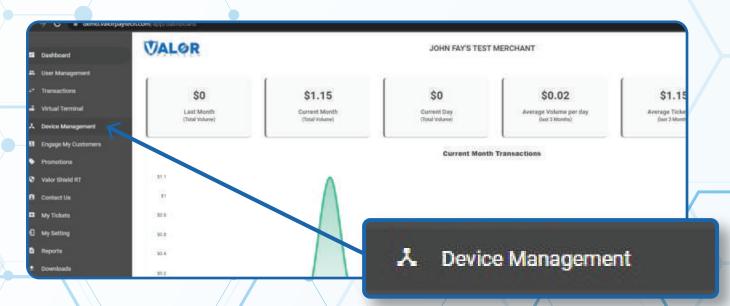
#### STEP 1

Go to www.online.valorpaytech.com and enter your login credentials.



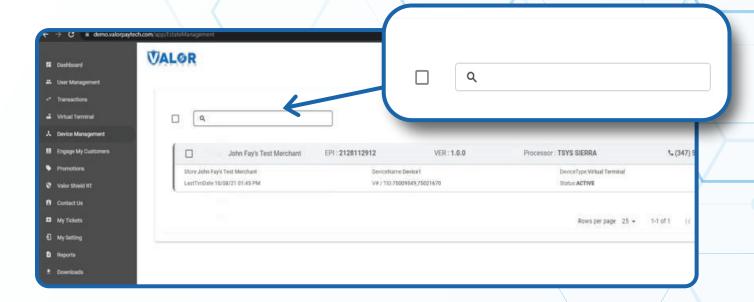
#### STEP 2

Select **Device Management** in the sidebar menu.



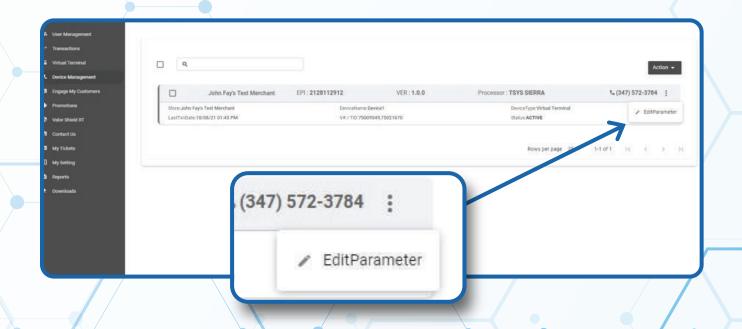
#### STEP 3

Use **search bar** to look up the EPI you want to include Tax in **Custom Fee.** 



#### STEP 4

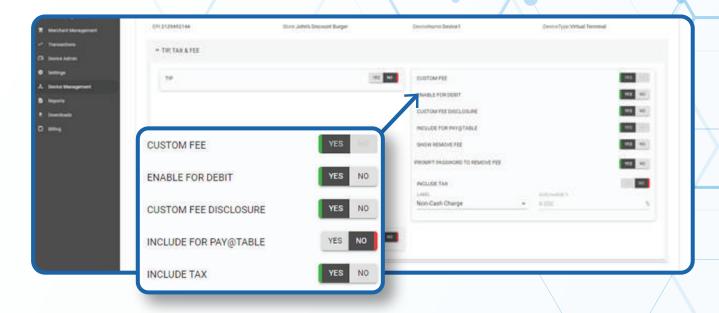
Once the device comes up, select the Vertical Ellipsis on the top right of the snapshot and select Edit Parameters





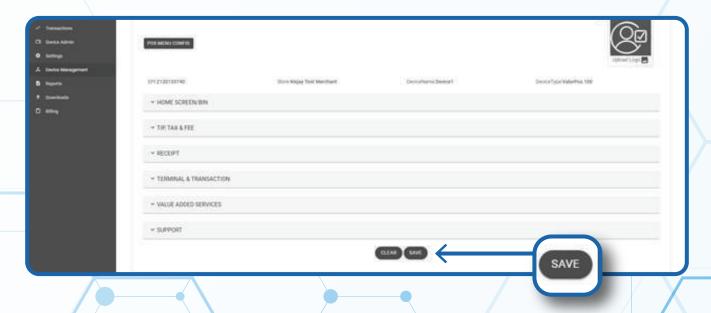
## STEP 5

# Within the **Tip, Tax & Fee** section, enable **Custom Fee** and **Include Tax**



#### STEP 6

Scroll down and select Save.





## STEP 7

After making parameter changes, you must perform a download on the device by pressing  $\star > 6 > 0$ K button.

